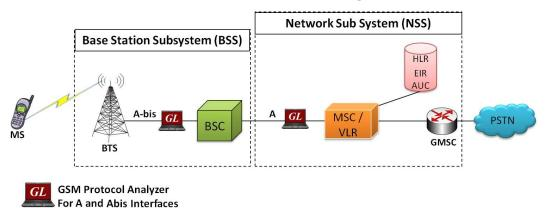
GSM Protocol Analyzer



Overview

GL's **GSM Analyzer** is used to analyze GSM protocols, a switching and signaling telecommunication protocol between MSC and BSC, BSC and BTS and so on. GSM Analyzer also supports decoding proprietary 'Mobis' Interface (Motorola equivalent of the GSM A-bis interface - requires additional license XX151) between BSC (Base Site Controller) - BTS (Base Transceiver Station) and BSC (Base Site Controller) - PCU (Packet Controller Unit).

GSM Analyzer also supports complete analysis, decode and monitoring of GSM-Railway (GSM-R) - an international wireless communications standard for railway communication and applications. These probes now supports Packet Data Analyzer with recording capabilities. Packet Data Analysis (PDA) is an outstanding tool for live monitoring of signaling and traffic over TDM. Allowing users to monitor live TDM networks including capture, analysis, and reporting of every call-in detail.

GSM analyzer collects physical and line level status and performance information, voice, data, protocol, statistics, and transmit information to a central / distributed Network Management System (NMS).

GL Communications supports the following types of GSM analyzers:

- Real-time GSM Analyzer (Pre-requisites: GL's field proven T1 E1 internal cards or USB T1 E1 external units, required licenses and Windows® Operating System)
- Offline GSM Analyzers (Pre-requisites: Hardware Dongles and Windows® Operating System)

For more details, refer <u>GSM Protocol Analysis</u> webpage.

Main Features

Display Features

- Displays Summary, Detail, Hex-dump, and Statistics Views
- Detail View:
 - Displays decodes of a user-selected frame from the summary view
 - Provides options to display or hide the required protocol layers
 - Contents of this view can also be copied to clipboard
- Provides option to toggle detail view vertically or horizontally as feasible for the user
- Summary View displays MTP2, MTP3 information, GSM Message types, information about various channels used during the call, and so on in a tabular format
- Any protocol field can be added to the summary view, filtering, and search features providing users more flexibility to monitor required protocol fields
- Option to create multiple aggregate column groups and prioritize the groups as per the requirement to display the summary results efficiently



818 West Diamond Avenue - Third Floor, Gaithersburg, MD 20878, U.S.A (Web) <u>www.gl.com</u> - (V) +1-301-670-4784 (F) +1-301-670-9187 - (E-Mail) <u>info@gl.com</u>

Main Features (Contd.)

Supported Protocols

• A, A-bis, Mobis, Gs, Up, Ls, Lb, and Lp

Filtering / Search

- Advanced filtering and search based on any user selected protocol fields
- Allows the user to automatically create search/filter criteria from the current screen selection

Capturing Streams

- Streams can be captured on the selected time slots (contiguous or non-contiguous), sub-channels or full bandwidth
- Frames can be transmitted/captured in either 64 kbps, 56 kbps, n x 64 kbps, or n x 56 kbps data channels (hyper-channels)
- Multiple streams of GSM traffic on various T1 E1 channels can be simultaneously decoded with different GUI instances

Export Options

- Exports Summary View information to a comma delimited file for subsequent import into a database or spreadsheet
- Capability to export detailed decode information to an ASCII file

Remote Monitoring

• Remote monitoring capability using GL's Network Surveillance System

Additional Features

- Decoding of many RR layer non-transparent messages such as "System Information", "Measurement Result", "Immediate Assignment" etc.
- Decodes many SS layer messages such as Register, Facility, Release Complete
- User to User Information IE is added to GSM CC, BCC and GCC protocols to support GSM-R features according to EIRENE specification (H 22 T 0001 2) and ETSI TS 102 610

Call Detail Recording

• Call Detail Recording feature includes data link groups that help in defining the direction of the calls in a given network and form logical groups comprised of unidirectional (either 'Forward' or 'Backward') data links

Packet Data Analyzer (PDA)

- Provides options to capture voice, digits, tones or FAX traffic
- Segregates, captures, and collects statistics on TDM calls
- Provides graphical representation of call analysis, such as ladder diagrams of protocols



GSM-R Services

- Supports monitoring GSM-R services as per GSM supplementary services (GSM-SS)
 - Enhanced Multi-Level Precedence and Pre-emption (eMLPP)
 - Line identification services like CLIP, CLIR etc
 - Call Forwarding, Call Waiting, and Call Hold
 - MultiParty
 - Closed User Group
 - Advice of Charge
 - Call Barring and Call Deflection
 - User-to-user signaling
 - Follow Me (Based on USSD and CF)
 - Voice Group Call Service (VGCS)
 - Voice Broadcast Service (VBS)
 - Location Services, USSD and more

Summary, Detail, and Hex dump Views

The analyzer displays Summary, Detail, and Hex Dump Views in different panes. Summary View displays Dev#, Time Slot, Frame#, Time, Length, Error, BSN, BIB, FSN, FIB, Status Field, SLC, DPC, OPC, SCCP Message, and so on. User can select a frame in Summary View to analyze and decode each frame in the Detail View. The Hex dump View displays the frame information in HEX and ASCII format. The contents of detail and hex dump view can also be copied to clipboard.

-			erface GSM900 64-b	oit Detail <u>R</u> ecords <u>C</u> i	onfiguro Holo						- 0	×
		And and a second se				🗶 <u>-</u>	0	Goto				
Dev	and the second s	SubCh	Frame#	TIME (Relative)	and an other statements of the statement	Error OPC MTP3	DPC MTP3	Message Type GSM Phase2+	Message Typ RR	е	Message Ty MM	pe 🔨
$\sqrt{1}$	23		4	00:00:02.0128	75 29	2.2.2	1.1.1	CIPHER MODE COMMA				
√ 2	23		5	00:00:02.6641;	25 29	1.1.1	2.2.2	CIPHER MODE COMPLE				
$\sqrt{1}$	23		6	00:00:03.3238	75 23	2.2.2	1.1.1				IDENTITY RE	Q I
V 2	23		7	00:00:03.9871	25 31	1.1.1	2.2.2				IDENTITY RE	S I
$\sqrt{1}$	23		8	00:00:04.6528	75 33	2.2.2	1.1.1				TMSI REALLO)C 🐪 🗸
<												>
HDLC Fr 0000 BS: 0000 BI: 0001 FS: 0001 FI: 0002 LI 	ame Data - N 3 N 3 p of the 1 	+ FCS MTP2 I MTP3 I Frame I 8 04 14 0 0A 01	Layer ====== Layer ====== Data 4 06 00 00 04 1 10 23 00 A4	+ 00 01 0C 00 86	= = .0100010 = 1 = .0100110 = 1 =011000 =	(1) (38) (1) MSU Format		*** Right (>
Σ <mark>.</mark> Dev	ice#		Frame Count(De	vice #)								^
1		55										
total 1		55										
2		48										
total 2	-	/19				1		1				•
Call ID	Call	Status	Call Start [Date & Time	Call Duration	n Call Type	Mob.ID (Calling	#) Mob.ID (Called#)	DevNo	TS	SM Data	SmsDa
` @'0	Com	pleted	2013-10-22 19:1	0:30.291875	00:00:07.994875	5 Location Update	×1111100	11	2	23		
1	Com	pleted	2013-10-22 19:1	0:41.400750	00:00:10.751250) Mobile Originating	948342903	4 91999887354230	2	23	Ability.c	
a 2	Com	pleted	2013-10-22 19:1	1:05.595750 0	00:00:42.025375	5 Mobile Originating	x1111100	9341141851	2	23	84	
°⊖`3	Com	pleted	2013-10-22 19:1	1:53.920875	0:00:25.705879	5 Mobile Terminated	886764042	1 9341141851	2	23		
* 4	Com	pleted	2013-10-22 19:1	5:21.230625 0	00:00:09.390500	Mobile Terminated	91875634234	918756342313	2	23	Ability.c	
<												>
					C:\Program Files	AGL Communications Inc\l	Jsk 103 Frames					

Figure: Summary, Detail, and Hex dump Views

🚳 GL Communications Inc.

Real-time and Offline Analysis

Users can capture and analyze GSM frames in real-time and record all or filtered traffic into a trace file. The recorded trace file can be used for offline analysis or exported to a comma-delimited file, or ASCII file. Real-time capturing requires user to specify timeslots, bit inversion, octet bit reversion, user/network side, FCS, and data transmission rate. Recorded trace file can be played back using the HDLC Playback application.

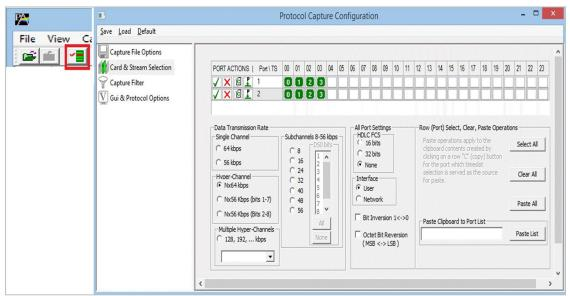


Figure: Stream / Interface Selection

Filtering and Search

User can record all or filtered traffic into a trace file and also can create search/filter criteria automatically from the current screen selection. The filter and search options add a powerful dimension to the GSM Analyzer that isolates required frames from the captured frames in real-time/remote/offline.. Users can specify custom values for frame length to filter frames during real-time capture. The frames can also be filtered after completion of capture based on Data Link, MTP2, MTP3, SCCP, LAPD, BTSM, RR, MM and more.Similarly, search capability helps user to search for a particular frame based on specific search criteria.

Space Delimited Length I		L				
Filter Selection A-Interface GSM900 Frame Length Frame Length Grow Frames 0 Verter Frame Number Device Number Device Number Score MTP2 Score MTP3 Score MM CC All Selected	Dnly nly #(s)	Frame Length N or Range	Min-Max			
Layer	Field	Filter Value				
Data Link Data Link	Frame Number(s) Frame Length(s)	12				
Conditions for all selections						
C AND © OR © Include C Exclude Deactivate Sel Deactivate All						

Figure: Real-time and Offline Filter

🌑 GL Communications Inc.

Aggregate Column Group

The enhanced feature of the protocol analyzer is aggregate column groups. The user can also create multiple aggregate column groups and prioritize the groups as per the requirement to display the summary results in an efficient way.

If the user has five different aggregate columns and wants to prioritize some columns, the user can create a group of aggregate columns with the highest priority and will display only the columns of chosen priority. If the values are null, then the next group values are displayed. The aggregate columns comprising a group will have the same prefix and suffix index as ~0, ~1 ... ~N. The **group~0** is the root aggregate group that has the highest priority

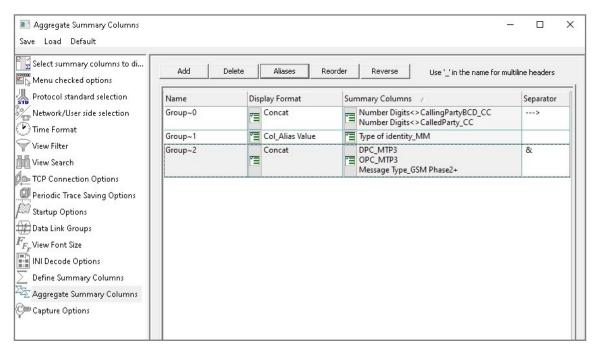


Figure: Aggregate Column Group

The updated results are as shown in the figure below. Here the root aggregate group~0 summary columns are displayed first and then Group~1 and Group~2 as per the assigned priority if the higher group values are null.

-	otocol Analysis A-Interfa Capture Statistics			Configure	Help		
📽 🖆 💙	= 🛋 🗢 🗖 📲	🎦 🖪 📰 🔍	N 194 194 194	4 44 SET	SI 🗣 🕱		GoTo
Dev	TSlot SubCh	Frame#	IME (Relative	Len	Error	Group~0	OPI MTF
$\sqrt{1}$	23	70	00:01:29	42		8867640421>9341141851	2.2.2
V 2	23	71	00:01:30	23		2.2.2 & 1.1.1	1.1.1
$\sqrt{1}$	23		00:01:31	40		1.1.1 & 2.2.2 & ASSIGNMENT REQUEST	2.2.2
V 2	23		00:01:31	36		2.2.2 & 1.1.1 & ASSIGNMENT COMPLETE	1.1.1
V 2	23		00:01:31	22		2.2.2 & 1.1.1	1.1.1
V 2	23		00:01:41	22		2.2.2 & 1.1.1	1.1.1
$\sqrt{1}$	23		00:01:42	22		1.1.1 & 2.2.2	2.2.2
√1	23		00:01:45	29		1.1.1 & 2.2.2	2.2.2
< 2	23	78	00:01:46	38		2.2.2 & 1.1.1	1.1.1
00003 Serv 00003 Pric 00003 Sub- 00004 DPC 00005 OPC 00007 Sign 00008 Mess Mano Des	rice Indicator rice Indicator rity Code service field alling Link Cod sage Type latory Fixed Par stination Local	e yer ====== ameters Reference F		= .10 = 1 = =0 = 10. = 1.1 = 2.2 = 000 = 000 = =	.0011 SC 0 Pr Na .1(00000 .2(10 1 (: 00110 D	74) 1) 50 Format CCP riority Code 0 ational Network 1001001000) 000001000100) 1) F1 data form 1	
	estination Local gmenting Reassem			-	0.17	x 070000]	

Figure: Aggregate Column Group Display

🌑 GL Communications Inc.

Call Detail Record & Statistics View

Important call specific parameters like Call ID, Call disposition, Call duration, OPC/DPC, Call type (point-to-point/point-to-multipoint etc) are calculated based on signaling messages, and displayed in Call Detail View. Additionally, users are provided with the option to search a particular call detail record from the captured traces.

Various statistics can be obtained in statistics view to study the performance and trend in the GSM network based on protocol fields and parameters.

tatistics															
		Fiel	ld Nar	mes	Г		ge Type								
	S) Calle	DibbA be	3,708	V Diaits		Use	Type (sin	gle selection	ı)——						
	S) Called Addr(Q.708∨Digits) ▲ S) Called Address				, <u> </u>	Tota									
	🖲 Calli	ng Addr((CC(1-	3 digits),	NS	Key Field									
	¥	Calling Addr(E.118 Number)					,								
		ng Addr(l		-		- Stat	istic Type	(s) (calculat	ed, mu	ltiple se	lection)				
	<u> </u>	Calling Addr(Q.708 V Digits)					ne Count					1			
	N) Clas	-	:\$\$			Fran	ne Percer	nt				1			
	~ ~ ~ ~ ~ ~ ~ ~ ~ ~ ~ ~ ~ ~ ~ ~ ~ ~ ~ ~	∝ tination L	.ocal f	Referen	ce 🚽 📗		e Count e Percent				-	1			
	Enci	oding scł	heme			1.07.0						•			
1 1 2	Error					-Vali	ue Set					_			
1 1 2 2		segment		ator)T Long (unitdata				1			
	<u> </u>	Counter ortance 0				LUD)TS Long	g unitdata se	ervice						
		equence u				IIIIIIIIIII	: release	complete) i				
1 : E		sage Ha		-	Da					_	_	·			
	110	sage Typ				0	Cumulati	ve 💿 S	eparate	e					
	More 🗊	e Data In	ndicat	or	_ _ _	Ade	d/Mod	Remove	. 1			_			
•							armod		<u> </u>						
Selecte	ed Statis	tic Inform	nation												
Layer	r []	Field Nar	me	Use	е Туре	Sta	tistic Typ	e		Rem	ove Se	- 1			
		Device #		Tot	al							-			
SCCP	۱	Message	: Туре	e Key	,	Fra	me Count	1		Rem	ove All				
									100		oolu	1			
					ace GSMS		Decords	Configure			pply				_ [🗆
GSM P			sis A- atistic:	s <u>D</u> ata	ibase Ca		I Records		e <u>H</u> el	lp			0		_ [_
GSM P			atistic:	s <u>D</u> ata		ll Detai		; <u>⊂</u> onfigur 94, 94, BIB	e <u>H</u> el	₽ ₩		Statu	0 SLC	DPC	
GSM P	/ Capti	ure <u>S</u> ta	atistic: c	s <u>D</u> ata D D TIME	ibase Ca	ll Detai		¥4 ¥4	e He	₽ ₩	IB				
GSM P Elle View	/ Captr	ure Sta	atistic: d ne#)86	s Data Data TIME 00:06:0	ibase Ca 🎦 🔛 (Relative)	ll Detai	BSN	BIB	e He	₽ ₩ ₩ F	IB				
CINE View	/ Capb	ure Sta	atistic: ne# 186 187	s Data Pata TIME 00:06:0 00:06:0	base Ca	ll Detai Len 5	BSN 56	W , W , BIB	e He str	₽ ₩ ₩ F 1	IB				
CSM P Ele View V TS 2 31 1 31	/ Capb	ure Sta Fram 3440 3440	atistic: ne# 186 187	s Data Pata TIME 00:06:0 00:06:0	base Ca (Relative) (4.932375 14.932875	ll Detai Len 5 5	BSN 56 52	BIB 1	e Hei	P F F 1	IB				
CSM P le View V TS 2 31 1 31 2 31 -	/ Capb	ure Sta Fram 3440 3440 3440	atistic: ne# 086 087 088	s Data TIME 00:06:0 00:06:0 00:06:0	base Ca (Relative) 14.932375 14.932875 14.933125 14.933125	II Detai Len 5 5 5	BSN 56 52 56	BIB 1 1 1	e Hei	P F F 1	IB				
CSM P le View V TS 2 31 1 31 2 31 -	Capb	ure Sta Fram 3440 3440 3440 9 8 8 8 8 8 8 8 8 8 8 8 8 8	ne# 086 087 088	s Data TIME 00:06:0 00:06:0 00:06:0	base Ca (Relative) (4.932375 (4.933125 (4.933125 (1.933125 (1.933125) (II Detai Len 5 5 5	BSN 56 52 56	BIB 1	e Hei	P F F 1	IB				
2 31 1 31 2 31 1 2 31 ↓ 2 2 1 1 2 1 2 31 ↓ 2 31 ↓ 2 31 ↓ 2 31 ↓ 2 31 ↓ 2 31 ↓ 3 1 ↓ 3 1 ↓ 5 1	Capb	ure Sta Fram 3440 3440 3440 9 8 8 8 8 8 8 8 8 8 8 8 8 8	ne# 086 087 088 088 088	s Data TIME 00:06:0 00:06:0 00:06:0 ge Ty on con	base Ca (Relative) (4.932375 (4.933125 (4.933125 (1.933125 (1.933125) (II Detai Len 5 5 5	BSN 56 52 56	BIB 1 1 1	e Hei	P F F 1	IB				
CSM P Ele View 2 31 1 31 2 31 ↓ Dev	Capb	ure Sta Fram 3440 3440 3440 0 0 0 0 0 0 0 0 0 0 0 0	Atistic: Atisti	s Data TIME 00:06:0 00:06:0 00:06:0 00:06:0 00:06:0 00:06:0 	base Ca (Relative) 14.932375 14.932875 14.933125 14.935125 1	II Detai Len 5 5 5	BSN 56 52 56	BIB 1 1 1	e Hei	P F F 1	IB				
CSM P Ele View 2 31 1 31 2 31 Σ Devr	Capb	Interest of the second	Atistic: Atisti	s Data TIME 00:06:0 00:06:0 00:06:0 00:06:0 00:06:0 00:06:0 	base Ca (Relative) 4.932375 4.932875 4.933125 Fi 5 2	II Detai Len 5 5 5	BSN 56 52 56	BIB 1 1 1	e Hei	P F F 1	IB				
Cosm P Cosm	Capb	Fram 3440 3440 3440 3440 CC con RLSD r DT1 da Total CR con	atistic: e# 086 087 088 dessai dessai feess	s Data TIME 00:06:0 00:06:0 00:06:0 00:06:0 00:06:0 00:06:0 00:06:0 m con sed (4) m 1 (6)	base Ca (Relative) 4.932375 4.932875 4.932875 4.933125 5 2 5 5 5 5 5 5 5	II Detai Len 5 5 5	BSN 56 52 56	BIB 1 1 1	e Hei	P F F 1	IB				
Cosm P Cosm	Capb	Fram 3440 3440 3440 3440 CC con RLSD r DT1 da Total CR con RLC re	atistic: e# 086 087 088 Messa mectic release ata form	s Data TIME 00:06:0 00:00 00	base Ca (Relative) 4.932375 4.932875 4.932875 4.933125 5 2 51 58 5 2 2	II Detai Len 5 5 5	BSN 56 52 56	BIB 1 1 1	e Hei	P F F 1	IB				
Cosm P Cosm	Capb	Fram 3440 3440 3440 3440 CC con RLSD r DT1 da CR con RLC re DT1 da	atistic: e# 086 087 088 Messa mectic release ata form	s Data TIME 00:06:0 00:00 00	base Ca (Relative) (4.932375 (4.932375 (4.932175) (4.9323125) (4.932125) (1.93216) (1.93216) <tr< td=""><td>II Detai Len 5 5 5</td><td>BSN 56 52 56</td><td>BIB 1 1 1</td><td>e Hei</td><td>P F F 1</td><td>IB</td><td></td><td></td><td></td><td></td></tr<>	II Detai Len 5 5 5	BSN 56 52 56	BIB 1 1 1	e Hei	P F F 1	IB				
Cosm P Cosm	Capb	Fram 3440 3440 3440 3440 CC con RLSD r DT1 da Total CR con RLC re	atistic: e# 086 087 088 Messa mectic release ata form	s Data TIME 00:06:0 00:00 00	base Ca (Relative) 4.932375 4.932875 4.932875 4.933125 5 2 51 58 5 2 2	II Detai Len 5 5 5	BSN 56 52 56	BIB 1 1 1	e Hei	P F F 1	IB				
Cosm P Cosm P Cosm	/ Capb	Interest Status Interest Status Intere	etistic: etisti	s Data TIME 00:06:0 0 00:06:0 0 00:06:0 0 00:06:0 0 0 0	base Ca (Felative) (Felative) (4.932375 (4.932375 (4.932375 (4.932375 (4.932375 (4.932375 (4.932375 (4.932375 (5.10) (5.10)	I Detai	BSN 56 52 56 count(Mes	I Duration	e <u>H</u> el St 1 FSN 53 57 53	P F 1 1 1 1	B TS	OPC	DPC	DPC	↓ ((
Cosm P Cosm P Cosm	Capt Capt Capt Capt Call S a a	Interest Status Interest Status Intere	atistic: bett be	s Data TIME TIME 0006:0: 00:06:0 00:0 00:06:0 00:000000	base Ca (Relative) (4.932375 (4.932375 (4.932375 (4.932375 (4.932375 (4.932375 (4.932375 (4.932375 (4.932375 (4.932375 (4.932375 (4.932375 (4.932375) (4.932375) (4.932375) (5.93125) (5.93125) (5.93125) (4.932375) (5.93125) (5.93125) (5.93125) (5.93125) (5.93125) (5.93125) (5.93125) (5.93125) (5.93125) (5.93125) (5.93125) (5.93125) (5.93125) (5.93125) (5.93125) (5.93125) (5.93125) (5.93125) (5.93125) (5.93125) (5.93125) (5.93125) (5.93125) (5.93125) (5.93125) (5.93125) (5.93125) (5.93125) (5.93125) (5.93125) (5.93125) (5.93125) (5.93125) (5.93125) <tr< td=""><td>Il Detai Len 5 5 5 5 7 rame C</td><td>Cal 00:02:1</td><td>Image: State State</td><td>e <u>H</u>el St 1 FSN 53 57 53</td><td>P F 1 1 1 1 1 2</td><td> <u>_</u> B TS 31</td><td>OPC 222</td><td>DPC 1.1.1</td><td>Ca CM</td><td>C</td></tr<>	Il Detai Len 5 5 5 5 7 rame C	Cal 00:02:1	Image: State	e <u>H</u> el St 1 FSN 53 57 53	P F 1 1 1 1 1 2	<u>_</u> B TS 31	OPC 222	DPC 1.1.1	Ca CM	C
Cosm P Cosm P Cosm	Capt Capt Capt Capt Call S Ca	Interest States Interest States Intere	atistic: e# 086 087 088 dessa nectic release ata form nectic lease ata form 010-0 010-0	s Data TIME 0006:0 00:06:0 00:06:0 00:06:0 00:06:0 00:06:0 00:06:0 00:06:0 00:06:0 00:06:0 00:06:0 00:06:0 00:06:0 00:06:0 00:06:0 0 00:06:0 0 00:06:0 0 00:06:0 0 00:06:0 0 0 0:06:0 0 0 0:06:0 0 0 0:06:0 0 0 0:06:0 0 0 0:06:0 0 0 0:06:0 0 0 0:06:0 0 0 0:06:0 0 0 0:06:0 0 0 0:06:0 0 0 0:06:0 0 0 0:06:0 0 0 0:06:0 0 0 0:06:0 0 0 0:06:0 0 0 0:06:0 0 0 0	base Ca [Relative] 4.932375 4.932375 4.932375 4.932375 5 2 51 55 5 2 51 58 5 5 2 47 54 309.19.003 309.19.003 309.54.205 54.205	II Detai Len 5 5 5 5 5 7 mame C	Cal 00:02:11 00:01:3	HR H	e <u>H</u> el St 1 FSN 53 57 53	P F 1 1 1 1 1 2 2 2	TS 31 31	0PC	DPC 1.1.1 1.1.1	DPC	all Type Servic Servic
Cosm P Cosm P Cosm	Call S	Interest of the second	atistic: e# 086 087 088 087 088 088 088 088 088	s Data TIME 00:06:0 00:06:0 00:06:0 00:06:0 00:06:0 00:06:0 00:06:0 00:06:0 00:06:0 00:06:0 00:06:0 00:06:0 00:06:0 00:06:0 00:06:0 00:06:0 00:06:0 0 00:06:0 0 00:06:0 0 0 0	base Ca (Relative) (4.932875 (4.932875 (4.932875) (4.932875) (4.932875) (4.932875) (4.932875) (4.932875) (4.932875) (4.932875) (4.932875) (4.932875) (4.932875) (4.932875) (4.932875) (4.932875) (4.932875) (4.932875) (4.932875) (5.938) (5.9382) (3.9979) (9.9384) (3.99719) (9.9364) (3.99719) (9.9354) (3.99719) (9.9354) (3.99719) (9.9354) (3.99719) (9.9354) (3.99719) (9.9354) (3.99719) (9.9354) (3.99719) (9.9354) (3.99719) (9.9354) (3.99719) (9.9354) (3.99719) (9.9354) (3.99719) (9.9381) (3.99719) (9.9381) (3.99719) (9.9381) (3.99719) (9.9381)	Il Detai Len 5 5 5 5 7 rame C Time 8500 9250 2250	Cal 00:02:11 00:01:32	HR H	e <u>H</u> el St 1 FSN 53 57 53	P F 1 1 1 1 1 1 2 2 2 2	TS 31 31 31	OPC 222 222	DPC 1.1.1 1.1.1 1.1.1	DPC	all Typ Servic Servic
Cosm P Cosm P Cosm	Call S	Intervention of the second sec	atistic: atisti	s Data TIME 00:06:0 00:06:0 00:06:0 00:06:0 00:06:0 00:06:0 00:06:0 0 00:06:0 0 00:06:0 0 00:06:0 0 0 0:06:0 0 0 0:06:0 0 0 0:06:0 0 0 0:06:0 0 0 0:06:0 0 0 0:06:0 0 0 0:06:0 0 0 0:06:0 0 0 0:06:0 0 0 0:06:0 0 0 0:06:0 0 0 0	base Ca (Relative) (4.932875 (4.932875 (4.932875 (4.932875 (4.932875 (4.932875 (4.932875 (4.932875 (4.932875 (4.932875 (4.932875 (4.932875 (4.932875 (4.932875 (4.932875 (4.932875 (4.932875 (5.9388) (5.9382) (10.05.982) (10.14.688)	Il Detai Len 5 5 5 5 7 rame C 3500 3250 2250 5500	Ca 00:02:1 00:01 2 00:01 2	I Duration 3.195625 7.994875 6.221875	e <u>H</u> el St 1 FSN 53 57 53	P F 1 1 1 1 1 1 2 2 2 2 2 2 2	TS 31 31 31	OPC 222 222 222	DPC 1.1.1 1.1.1 1.1.1	Ca CM CM CM	all Typ Servic Servic Servic
Cosm P Cosm	Call S	Intervention of the second sec	atistic: atisti	s Data TIME 00:06:0 00:06:0 00:06:0 00:06:0 00:06:0 00:06:0 00:06:0 0 00:06:0 0 00:06:0 0 00:06:0 0 0 0:06:0 0 0 0:06:0 0 0 0:06:0 0 0 0:06:0 0 0 0:06:0 0 0 0:06:0 0 0 0:06:0 0 0 0:06:0 0 0 0:06:0 0 0 0:06:0 0 0 0:06:0 0 0 0	base Ca (Relative) (4.932875 (4.932875 (4.932875) (4.932875) (4.932875) (4.932875) (4.932875) (4.932875) (4.932875) (4.932875) (4.932875) (4.932875) (4.932875) (4.932875) (4.932875) (4.932875) (4.932875) (4.932875) (4.932875) (5.938) (5.9382) (3.9979) (9.9384) (3.99719) (9.9364) (3.99719) (9.9354) (3.99719) (9.9354) (3.99719) (9.9354) (3.99719) (9.9354) (3.99719) (9.9354) (3.99719) (9.9354) (3.99719) (9.9354) (3.99719) (9.9354) (3.99719) (9.9354) (3.99719) (9.9354) (3.99719) (9.9381) (3.99719) (9.9381) (3.99719) (9.9381) (3.99719) (9.9381)	Il Detai Len 5 5 5 5 7 rame C 3500 3250 2250 5500	Ca 00:02:1 00:01 2 00:01 2	HR H	e <u>H</u> el St 1 FSN 53 57 53	P F 1 1 1 1 1 1 2 2 2 2	TS 31 31 31	OPC 222 222	DPC 1.1.1 1.1.1 1.1.1	Ca CM CM CM	all Typ Servic Servic

Figure: Statistics & Call Detail Record View

GL Communications Inc.

Detail Packet Analysis (PDA)

Packet Data Analysis (PDA) is an outstanding tool for live monitoring of signaling and traffic over TDM. Packet Data Analysis (PDA) is distributed with GL's CAS, ISDN, SS7, and GSM protocol analyzer. Allowing users to monitor live TDM networks including capture, analysis, and reporting of every call-in detail.

GL's Packet Analyzers can capture TDM traffic over different transmission lines, including T1, E1, T3, E3, and OC-3 STM-1 / OC-12 STM-4. PDA then processes the captured frames, identifies, and segregates calls based on signaling parameters to generate reports.

Performance metrics for each call includes Caller and Callee id information, call duration, status, call-initiated time, call established time, call stop time, call terminator, call failure reason, and total signaling frames. Graphs are provided for key values to give a pictorial representation of the statistics.

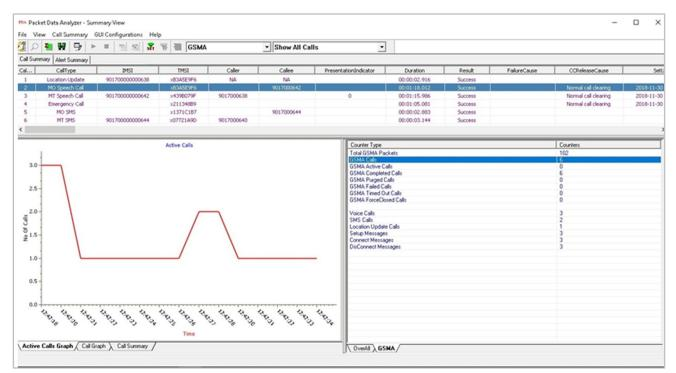


Figure: Call Capture Option with PDA

Scripted GSM Emulation over A and Abis interfaces using MAPS™

GL's GSM A Interface Emulator is an advanced protocol simulator/tester for GSM simulation over A Interface that can simulate BSSMAP and DTAP messages and signaling specification as defined by 3GPP standards.

For more details, visit <u>MAPS[™] GSM A Interface Emulator</u> webpage.

GL's GSM Abis Interface Emulator is an advanced protocol simulator/tester for GSM simulation over Abis Interface that can simulate BTSM messages and signaling specification as defined by 3GPP standards.

For more details, visit <u>MAPS[™] GSM Abis Interface Emulator</u> webpage.



Supported Protocol Standards

Supported Protocols	Specification Used
TCP, UDP, IP, MAC	RFC 793, RFC 768, RFC 791, IEEE 802.3
MTP2	Q.703, ITU-T Blue Book / ANSI T1.111-1996
МТРЗ	Q.704, ITU-T Blue Book / ANSI T1.111-1996
SCCP	Q.713, CCITT (ITU-T) Blue Book / ANSI T1.112-1996
GSM Phase2 + BSSMAP / DTAP (BSSAP/ DTAP)	3GPP TS 48.008 10.0.0)
SMS	3GPP TS 03.40 V7.5.0 & 3GPP TS 04.11 V7.1.0 GSM 03.38 version 7.2.0 Release 1998
Test & Network Management Messages (ITU / ANSI)	ITU-T Q.703, Q.704 / ANSI T1.111.4, ANSI T1.111.7
MM / CC	3GPP TS 04.08 V7.17
RR	3GPP TS 04.18 V8.13.0
GSM-SS	 3GPP TS 24.080 Release 5. – EIRENE FRS (Functional Requirements Specification) 7.1 – EIRENE SRS (System Requirements Specification) 15.1
LAPD	Q.921, CCITT (ITU-T)
BTSM	3GPP TS 08.58 V8.6.0
BSSAP +	3GPP TS 29.018 V6.0.0
RRLP / LLP	3GPP TS 44.031 V 7.5.0 / 3GPP TS 44.071 V 6.0.0
SMLCPP / BSSLAP	3GPP TS 48.031 V 6.6.0 / 3GPP TS 48.071 V 7.2.0
BSSAP-LE (BSSMAP-LE/DTAP-LE)	3GPP TS 49.031 V7.3.0
Mobis Layer 3	BSC-BTS: Motorola GSM Base Station System BSC to BTS Interface Design Specification. Document ID: GSD-GSM_NRS-MULTI_FA-IDS-001. BSC-PCU: Motorola GSL External Interface Specification - GSR9. Document ID: GSD-GSR9-GSL-EIS-001.
UMA Protocols (Stage 3) R1.0.4	TS 24.008, Mobile radio interface layer 3 specification, Core Network Protocols - Stage 3
	TS 25.331, RRC Protocol Specification
	TS 44.018, Mobile radio interface layer 3 specification
	TS 48.018, Serving GPRS Support Node (SGSN)
	TS 48.008, BSS GPRS Protocol (BSSGP)
	TS 45.008, Radio subsystem link control
GCC / BCC	3GPP TS 44.068 V9.0.0 / 3GPP TS 44.069 V9.0.0
MAC	IEEE 802.3
IP	RFC 791
ТСР	RFC 793
UDP	RFC 768

GL Communications Inc.

Buyer's Guide

Item No	Product Description
<u>XX150</u>	Real-time GSM Protocol Analyzer (T1 or E1)
<u>OLV150</u>	Offline GSM Analyzer
<u>XX151</u>	GSM Motorola Mobis option (Optional license)

Item No	Related Hardware
<u>PTE001</u>	tProbe™ Dual T1 E1 Laptop Analyzer (Require Basic Software)
<u>FTE001</u>	QuadXpress T1 E1 Main Board (Quad Port)
<u>ETE001</u>	OctalXpress T1 E1 Daughter boards (Octal Port)
<u>TTE001</u>	tScan16™ T1 E1 Boards
<u>XTE001</u>	Dual Express (PCIe) T1 E1 Boards

Item No	Related Software
<u>XX090</u>	HDLC Capture and Playback Software (T1 or E1)
<u>XX600</u>	Basic Client/Server Scripted Control Software (Included with Basic Software)
<u>XX693</u>	GSM A-bis Interface Emulator
<u>XX692</u>	GSM A Interface Emulator
<u>PKV170</u>	NetsurveyorWeb™ (Perpetual License, Unlimited Users/Nodes) – Includes Oracle 11g Standard Edition One and Standard Server-Grade Computing Platform

*Specifications and features subject to change without notice.

For more details, refer <u>GSM Protocol Analysis</u> webpage.



818 West Diamond Avenue - Third Floor, Gaithersburg, MD 20878, U.S.A (Web) <u>www.gl.com</u> - (V) +1-301-670-4784 (F) +1-301-670-9187 - (E-Mail) <u>info@gl.com</u>